

Mesaieed Petrochemical Holding Company IR Presentation

30 June 2020

"one of the region's premier diversified petrochemical conglomerates with interests in the production of olefins, polyolefins, alpha olefins and chlor-alkali products."

Disclaimer

The companies in which Mesaieed Petrochemical Holding Company Q.P.S.C. directly and indirectly owns investments are separate entities. In this presentation, "MPHC" and "the group" are sometimes used for convenience in reference to Mesaieed Petrochemical Holding Company Q.P.S.C.

This presentation contains forward-looking statements concerning the financial condition, results of operations and businesses of Mesaieed Petrochemical Holding Company Q.P.S.C. All statements other than statements of historical fact are deemed to be forward-looking statements, being statements of future expectations that are based on current expectations and assumptions, and involve known and unknown risks and uncertainties that could cause actual results, operations and business performance or events impacting the group to differ materially from those expressed or as may be inferred from these statements.

There are a number of factors that could affect the realisation of these forward-looking statements such as: (a) price fluctuations in crude oil and natural gas, (b) changes in demand or market conditions for the group's products, (c) loss of market share and industry competition, (d) environmental risks and natural disasters, (e) changes in legislative, fiscal and regulatory conditions, (f) changes in economic and financial market conditions and (g) political risks. As such, results could differ substantially from those stated, or as may be inferred from the forward-looking statements contained herein. All forward-looking statements contained in this presentation are made as of the date of this presentation.

Mesaieed Petrochemical Holding Company Q.P.S.C., its Directors, officers, advisors, contractors and agents shall not be liable in any way for any costs, losses or other detrimental effects resulting or arising from the use of or reliance by any party on any forward-looking statement and / or other material contained herein. Mesaieed Petrochemical Holding Company Q.P.S.C., its joint ventures are further in no way obliged to update or publish revisions to any forward-looking statement or any other material contained herein which may or may not be known to have changed or to be inaccurate as a result of new information, future events or any reason whatsoever. Mesaieed Petrochemical Holding Company Q.P.S.C. does not guarantee the accuracy of the historical statements contained herein.

GENERAL NOTES

Mesaieed Petrochemical Holding Company's accounting year follows the calendar year. No adjustment has been made for leap years. Where applicable, all values refer to Mesaieed Petrochemical Holding Company's share. Values expressed in US \$'s have been translated at the rate of US \$1 = QR3.64.

DEFINITIONS

Cash Realisation Ratio: Cash Flow From Operations / Net Profit x 100 • Debt to Equity: (Current Debt + Long-Term Debt) / Equity x 100 • Dividend Yield: Total Cash Dividend / Closing Market Capitalisation x 100 • EDC: Ethylene Dichloride • EPS: Earnings per Share (Net Profit / Number of Ordinary Shares outstanding at the year end) • EBITDA: Earnings Before Interest, Tax, Depreciation and Amortisation • Free Cash Flow: Cash Flow From Operations - Total CAPEX • HCL: Hydrochloric Acid • HDPE: High Density Polyethylene • NAO: Normal Alpha Olefins • NaOH: Caustic Soda • MT / PA: Metric Tons Per Annum • Payout Ratio: Total Cash Dividend / Net Profit x 100 • P/E: Price to Earnings (Closing market capitalisation / Net Profit) • Utilisation: Production Volume / Rated Capacity x 100 • VCM: Vinyl Chloride Monomer



Table of Content

- About MPHC
- 2. Ownership Structure
- 3. Board of Directors
- 4. Competitive advantages
- 5. Results at a Glance (2015 2019)
- 6. Results at a Glance (For period ended 30 June 2020)
- 7. Dividends and market statistics
- 8. Segmental details
- 9. CAPEX (2020 2024)
- 10. Optimization updates
- 11. COVID-19 impact analysis
- 12. Governance structure
- 13. Sales and marketing





About MPHC

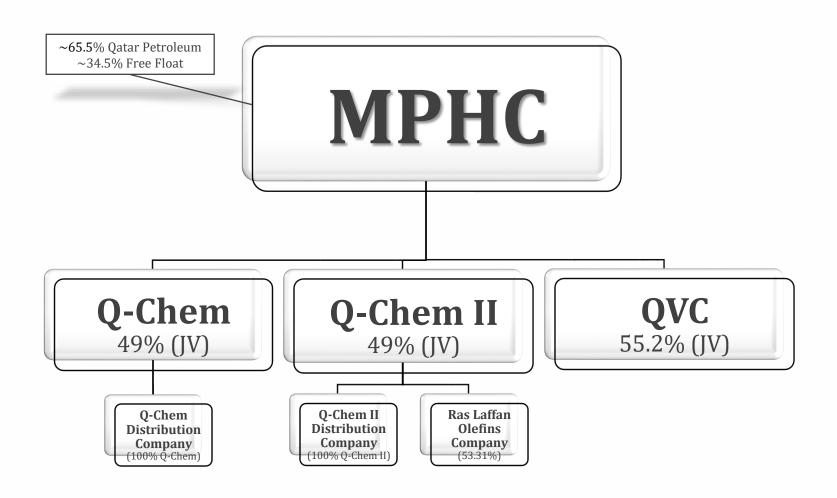
About MPHC

- Mesaieed Petrochemical Holding Company Q.P.S.C. ("MPHC" or "the group"; QE ticker: MPHC) was incorporated on May 29, 2013 and was listed on the Qatar Stock Exchange on February 26, 2014;
 - The issued share capital consists of 12.56 billion shares. The free float consists of circa 4.3 billion shares, with a foreign ownership limit of 49% of the market capitalization and a maximum shareholding size of 2% per shareholder;
 - The operations of the joint ventures remain independently managed by their respective Boards of Directors and senior management teams

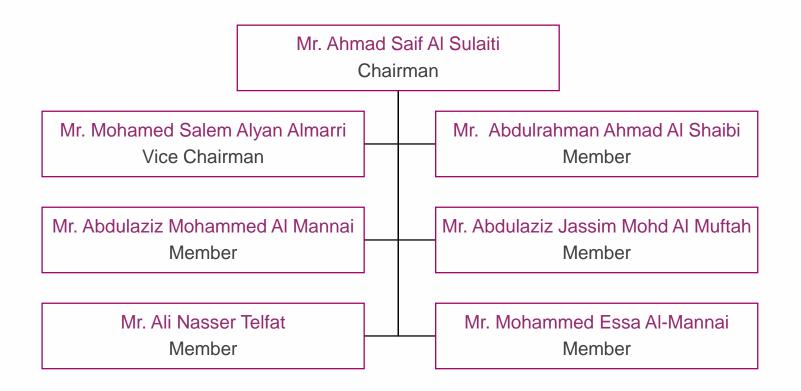
 Through its group companies, MPHC operates in 2 business segments -Petrochemical (Q-Chem / Q-Chem II) and Chlor-Alkali (QVC)

• Qatar Petroleum ("QP"), the largest shareholder, provides most of the head office functions through a comprehensive service level agreement.

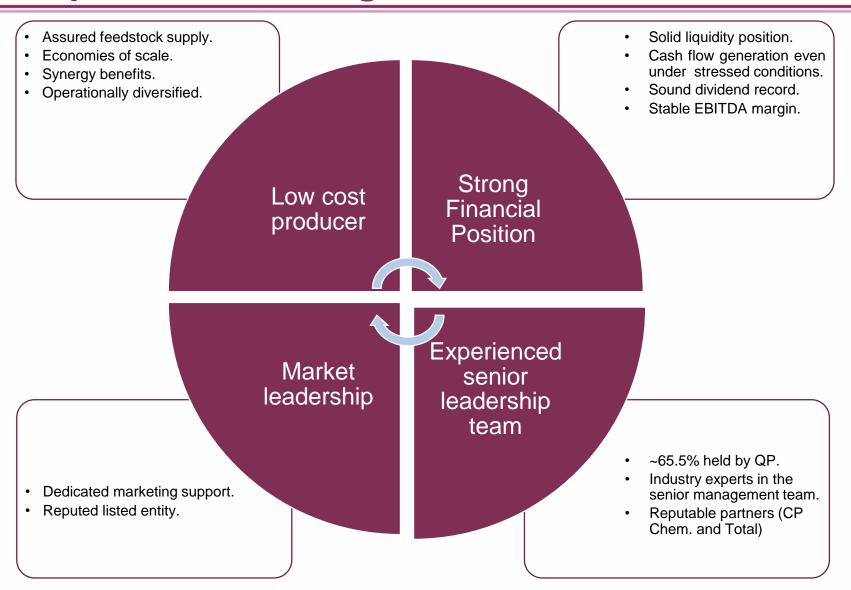
Ownership Structure



Board of Directors



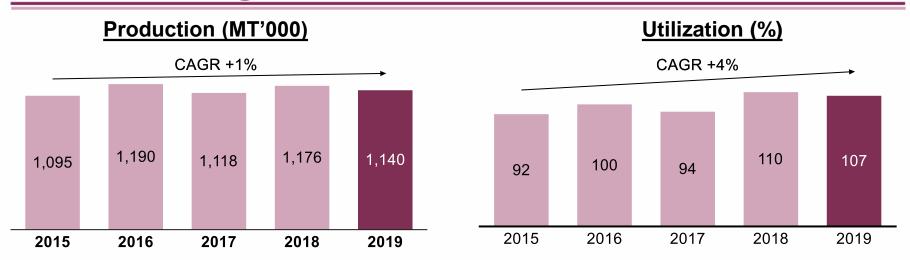
Competitive Advantages



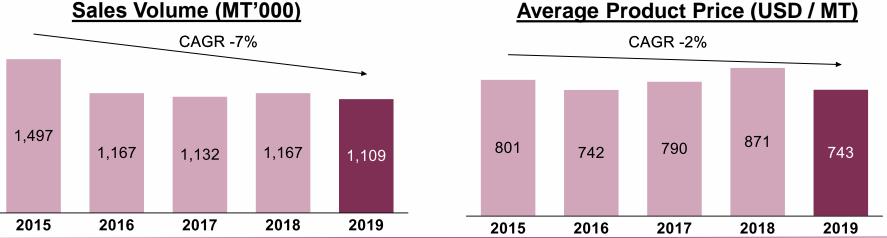


Results at glance (2015 to 2019)

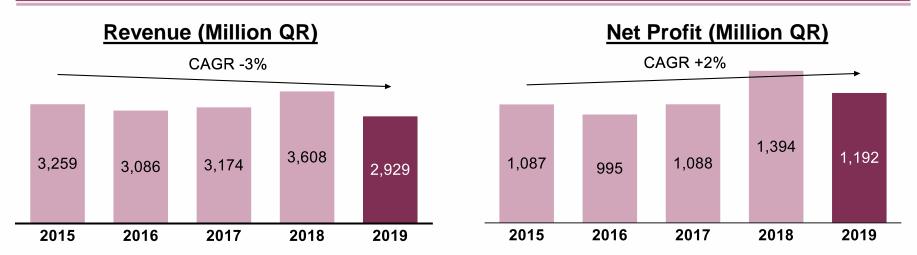
Results at a glance (2015 to 2019)



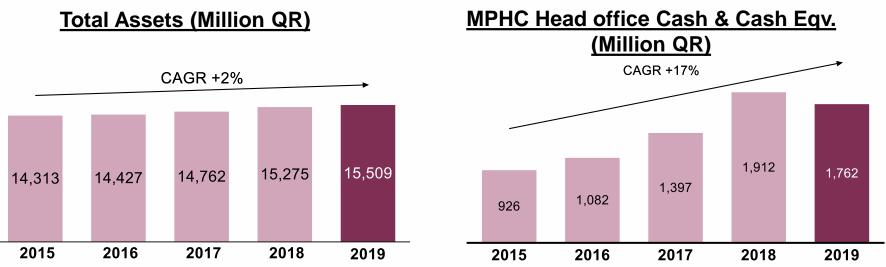
Production remained relatively stable since the incorporation of MPHC • Utilization marginally improved in the backdrop of stable production • Selling prices moved inline with the global commodity prices linked to macro-economic conditions



Results at a glance (2015 to 2019)



In line with product prices, both revenue and net profit witnessed movements • Total assets grew marginally, while the cash and cash equivalents increased over the period.



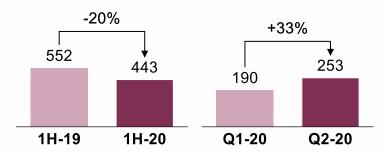


Results at glance (For the period ended 30 June 2020)

Key Highlights

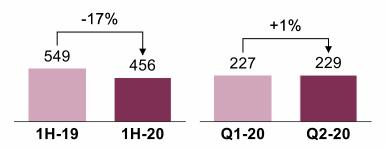
For period ended 30 June 2020 (MPHC Share)

Production (MT'000)



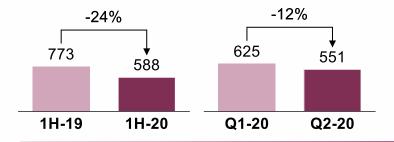
- Production down on last year due to the planned maintenance shutdowns.
- Production not affected by COVID-19.
- Major shutdown include planned shutdowns completed in Q1-20.

Sales Volumes (MT'000)



• Sales volumes down on last year due to drop in production volumes and lower demand.

Selling Prices (\$/MT)



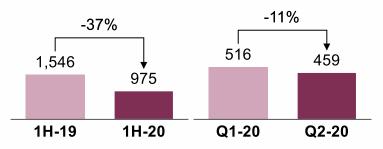
- All product prices, down on last year, driven by multiple factors including lower crude prices and weaker demand.
- Impact of COVID-19 and the present oil price crisis was mainly felt in the prices in Q2-20.



Key Highlights

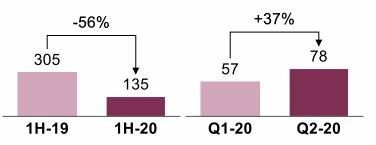
For period ended 30 June 2020 (MPHC Share)

Revenue (QR million)



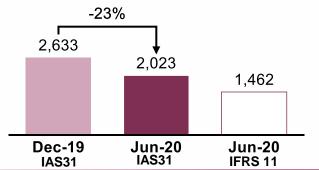
- Group revenue down on last year due to the combined effect of reduced selling prices and sales volumes.
- Q2-20 revenue declined by 11% compared to Q1-20 on the back of lowered selling prices.

MPHC's Net Profit (QR million)



- 1H-20 vs 1H-19 results mainly impacted by reduced sales volumes and selling prices, slightly off-set by lower feedstock costs on account of decline in volumes due to planned shutdowns and lowered unit prices
- Q2-20 vs Q1-20 profitability improved on the back of tax credits on account of excess provisions in Q-Chem II for 2019, recorded in Q2-20. This was off-set by decline in revenues amid declining prices.

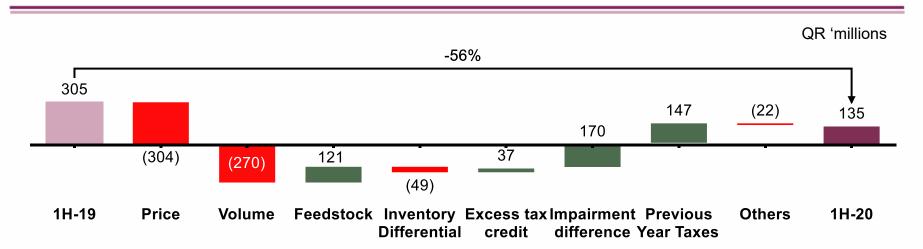
Group Cash & Cash eqv. (QR million)



MPHC's share of cash and cash equivalents reduced from last year, due to payment of dividends, CAPEX and repayment of loans.



Net Profit Variance Analysis



Performance lowered by QR 170 million due to:

Unfavorable variance

- Reduced selling prices 24% and sales volumes 17%;
- Unfavorable inventory differential due to huge inventory drawdowns on account of turnaround and shutdowns;
- Other negative variance arising primarily from reduced interest income and higher selling expenses and external services
 offset by savings in other costs.

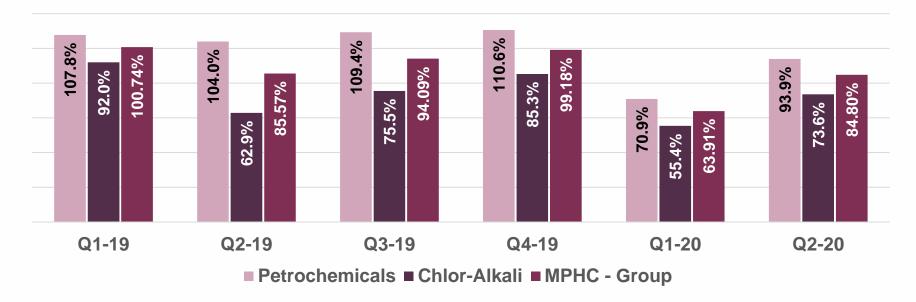
Favorable variance

- Lower feedstock costs on account of decline in feedstock volumes and unit prices;
- In 1H-19, the tax refund receivable for 2018 amounting to QR 170 million was impaired during 1H-19;
- Excess tax credit represents excess tax payment over provision from QChem II for 2019;
- Previous year taxes represents the impact of taxes on 1H-19 share of profits which is not applicable for 1H-20, due to tax exemptions based on the memorandum of understanding.



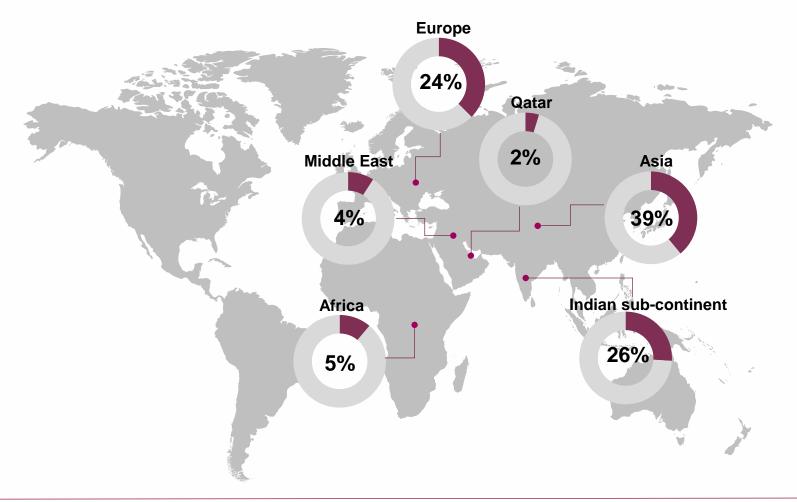
MPHC operating rates remained stable

Despite the adverse macroeconomic conditions, operating rates of MPHC segments remained stable



Geographic analysis – MPHC Group revenue

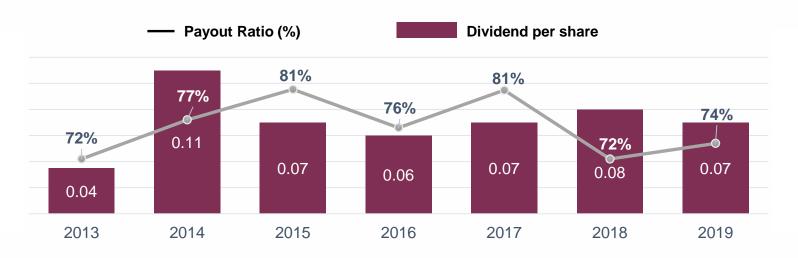
Asia remained the Group's largest market, while its presence in Indian subcontinent and Europe continued to be substantial

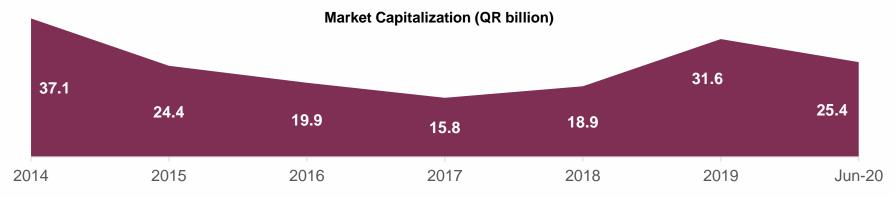




Dividends & Market Statistics

Dividends & Market Statistics (2013-2019)






- To date, cash dividends totaling QR 6.3 billion have been distributed;
- MPHC was included in MSCI Index in May 2019.

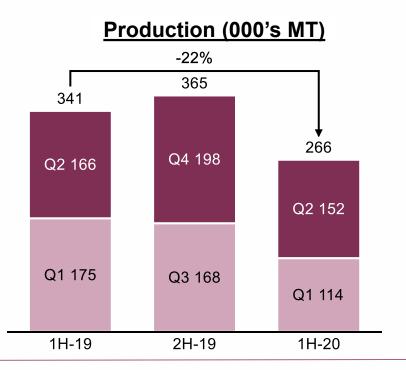


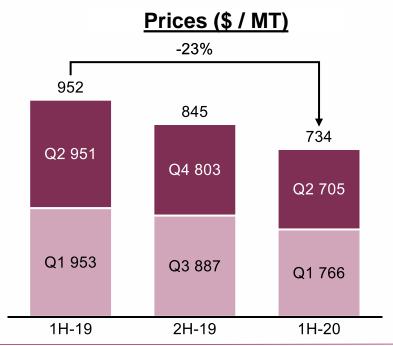
Segment Details

- Q-Chem and Q-Chem II are both owned 49% by MPHC, 49% by Chevron Phillips Chemical International Qatar Holdings L.L.C., and 2% by QP;
- Q-Chem II also has an effective ownership of 53.85% in Ras Laffan Olefins Company Limited which owns an ethane cracker which provides ethylene feedstock to Q-Chem II;
- The companies in the segment are engaged in the production of a range of petrochemical products including:
 - HDPE: (397,000 MT PA)
 - NAO: (198,000 MT PA);
- All production facilities are based within the State of Qatar.



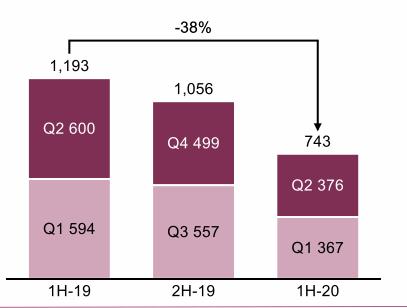
- Production: Production down by 22% as compared to 1H-19, affected by maintenance shutdowns;
 - Production increased during the Q2-20 by 34% compared to Q1-20, due to lesser planned maintenance shutdowns in Q2-20.
- Selling Prices: Declined as compared to 1H-19 by 23%, due to adverse macro-economic conditions.
 - Selling prices declined by 8% during Q2-20 compared to Q1-20, due to reduction in crude oil
 prices and softened demand in major markets amid COVID-19 pandemic.



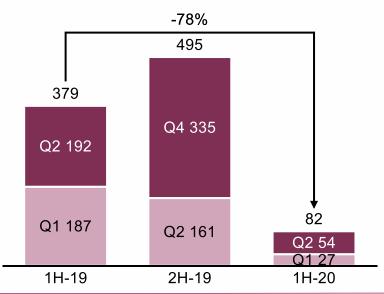


- Revenue: QR 743 million, down by 38% as compared to 1H-19 due to lowered product prices against
 a backdrop of challenging macroeconomic conditions and decline in sales volumes due to reduced
 production volumes amid planned maintenance shutdowns;
 - Q2-20 revenue up by 2% compared to Q1-20 on the back of improved sales volumes (+11%).
- Net profit: QR 82 million, down by 78% as compared to 1H-19. Reduction mainly due to drop in revenue and production levels due to planned maintenance shutdowns.
 - Net profit increased in Q2-20 by 98% compared to Q1-20, mainly due to slightly increased revenue and booking of one-off income on excess tax payment over provision in Q-Chem II for 2019, recorded during Q2-20.

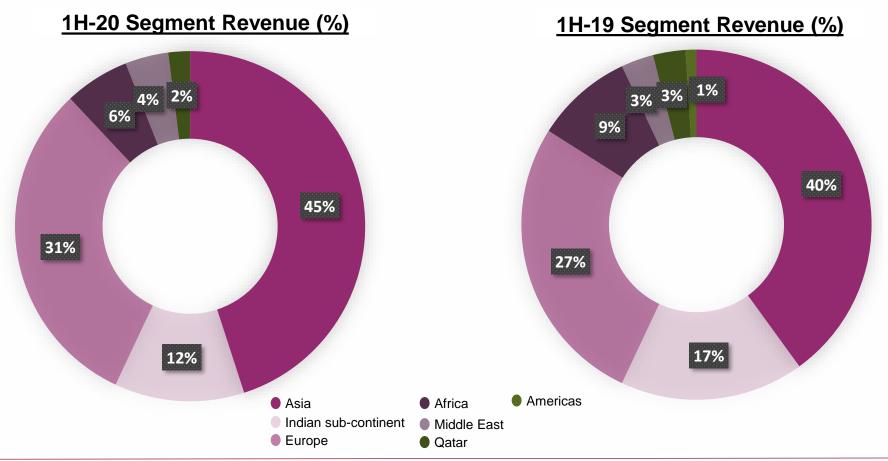
Revenue (QR Million)

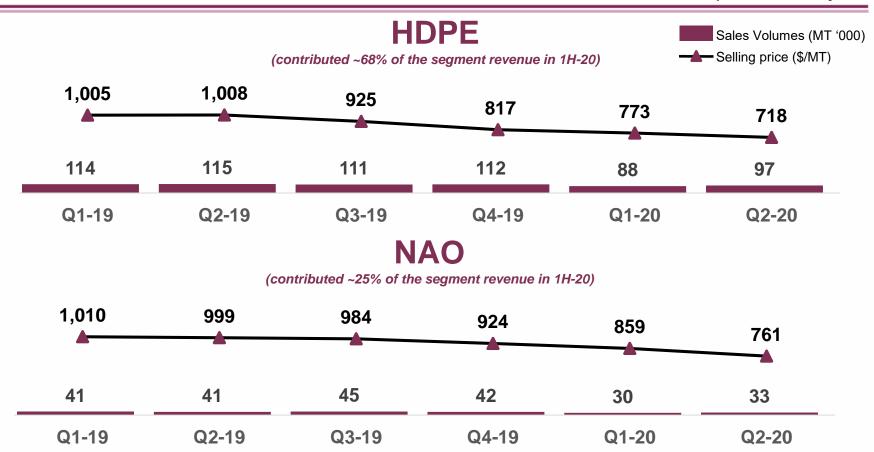


Net Profit (QR Million)



- Asia remains a main market for Petrochemical segment
- Europe and Indian sub-continent remains other key markets



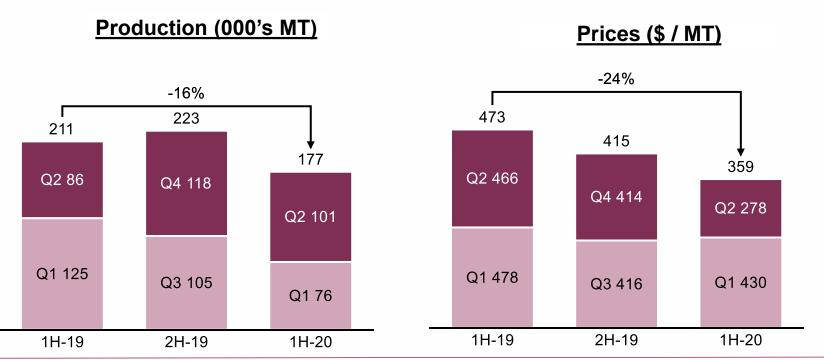


- Sales volumes for HDPE & NAO remained stable throughout 2019, whereas, the decline in volumes in 2020 was due to the decline in production volumes, amid planned maintenance shutdowns.
- Selling prices persistently declined throughout 2019 and the decline continued in 1H-20, amid challenging macroeconomic conditions, affecting overall product prices.

- Qatar Vinyl Company Limited Q.S.C. ("QVC") is owned 55.2% by MPHC, 31.9% by Qapco and 12.9% by QP;
- QVC's operations have been integrated with Qapco, bringing additional synergies to the group.
- The segment is engaged in the production of a range of chlor-alkali products
 - Caustic Soda: 215,000 MT PA
 - Ethylene Dichloride ("EDC"): 110,000 MT PA;
 - Vinyl Chloride Monomer ("VCM"): 215,000
 MT PA;
- All production facilities are based within the State of Qatar.



- Production: Production down by 16% as compared to 1H-19, affected by planned maintenance shutdowns;
 - Production improved during the Q2-20 by 33% compared to Q1-20, due to lesser planned shutdowns.
- Selling Prices: Declined as compared to 1H-19 by 24%, due to supply-demand imbalances.
 - Selling prices during Q2-20 declined significantly by 35% compared to Q1-20 due to weakend product demand.

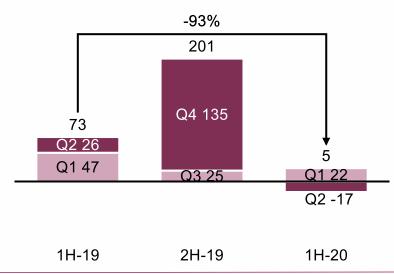


- Revenue: QR 232 million, down by 34% as compared to 1H-19 due to lower product prices and sales volumes;
 - Revenue for Q2-20, down by 44% compared to Q1-20 on the back of decline in sales volumes and selling prices.
- Net profit: QR 5 million, down by 93% as compared to 1H-19. Reduction mainly due to drop in selling prices and sales volumes.
 - Net profit decreased in Q2-20 by 175% compared to Q1-20, mainly due to decline in revenue.

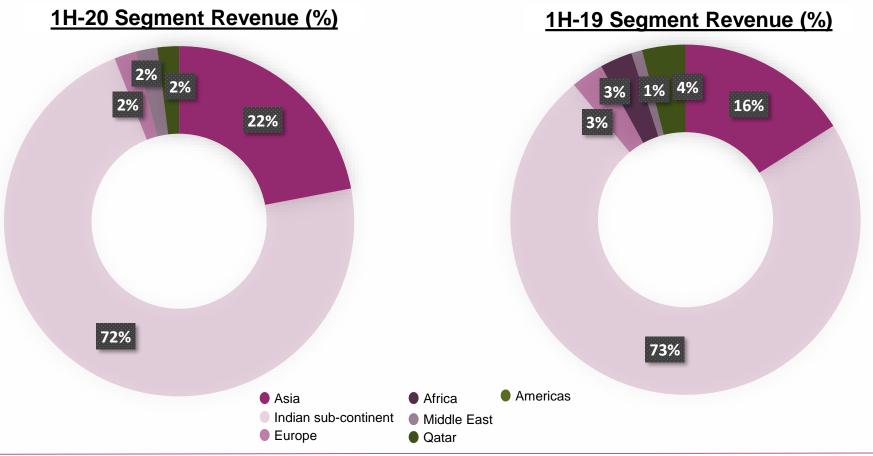
Revenue (QR Million)

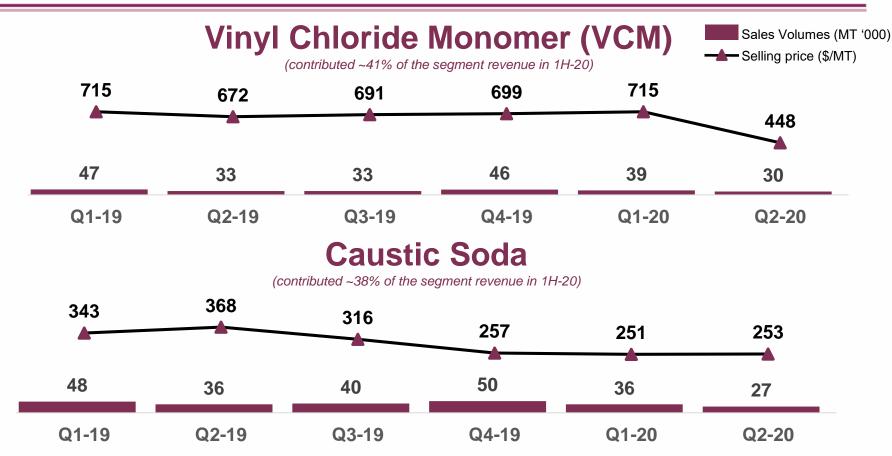
-34% 352 327 Q2 146 Q4 176 Q2 83 Q1 207 Q3 151 Q1 149 1H-19 2H-19 1H-20

Net Profit (QR Million)



Indian sub-continent and Asia remains a main market for Chlor-Alkali segment





- Sales volumes for VCM & Caustic Soda remained stable in 2019, whereas, the decline in Q1-20 in sales volumes was due to decline in production volumes, amid planned maintenance shutdowns.
- Selling prices for VCM sharply declined in Q2-20 amid sluggish demand due to challenging macroeconomic conditions.
- Selling prices for caustic soda persistently declined throughout 2019, whereas the prices remained stable during the first half of 2020, but still lower than the overall price levels prevailed in 2019.



CAPEX (2020 – 2024)

CAPEX (2020 - 2024) - MPHC share

 Cumulative CAPEX spend of QR 1.2 billion across all segments during 2020-2024;

QChem/QChem II

- CAPEX of QR 996 million planned during 2020-2024;
- QR 168 million is planned for new Furnace Project for which additional 7% of ethylene is expected to be produced.
- NAO tanks upgrade of QR 45 million is also planned.

o QVC

- QR 210 million CAPEX is planned during 2020-2024;
- Power plant upgrade for QR 38 million is the major CAPEX;

CAPITAL EXPENDITURE (in QR Million)							
	2020	2021	2022	2023	2024		
New							
Furnance	49.0	93.8	25.2	-	-		
NAO Tanks							
upgrade	12.0	6.8	3.6	13.8	8.9		
Dock jetty							
refurbishment	35.7	17.8	23.3	26.8	-		
QVC power							
plant upgrade	23.1	8.3	6.2	-	-		
Others	308.6	147.9	183.3	87.3	123.7		
Total CAPEX	428.4	274.7	241.7	127.9	132.7		

Note: The cash flow & CAPEX figures for the years 2020-24 are based on the 2020 approved budget and business plan, based on the expectations of the market conditions and commodity prices prevailing in the start of the year.

With current market conditions and commodity price trends, the forecasts as disclosed in the above table cannot be relied on with absolute certainty, where, the actual realization of these figures might significantly differ as compared to these projections, subject to the macroeconomic conditions, including, among other factors, business environment, market dynamics, product prices etc. prevailing in that specific year.

 Based on the recent Group's decision to further strengthen its optimization initiatives, the Group reviewed its CAPEX program across all the segments and identified expenditures that can either be avoided or deferred, without affecting the overall quality, safety, environmental aspects and reliability of the operations.





Optimization updates

Optimization updates

- Given the current difficult market and macroeconomic outlook, the Group has further strengthen on its optimization initiatives to withstand the Group against external pressures and decisions were made to optimize cost;
- Major areas focused by the Group companies includes:
 - Manpower costs
 - Feedstock / utilities
 - Spares and equipment / external services
 - Corporate and Public relations expenditures
- The implementation of the optimization plan began in June 2020 and the effects of the same expected to be realized in the subsequent quarters.



Business aspects:	Measures taken / key impacts	Results at the Group level	Overall impact at the Group level
Operational performance	a) Crisis management committees established at each operating entity to ensure safety of	a) Uninterrupted production continued at all facilities without disruption.	Limited impact
	employees and business continuity.	b) Production and Sales volumes remained intact,	
	 b) New standard operating procedures implemented to cate the risk of COVID-19 at all working places. 	Alkali products because of non-availability of	
	 c) Most of the head office staff for all the Group entities working from home. 	access to the core markets, due to COVID- 19 lockdowns in the first	
	d) Implementation of new shift plans for shift staff with strict controls, so as to reduce the rist of social gathering and spread COVID-19, with increased hygiene measures at every site.	Droduchon Dulli	
	e) 100% compliance with the Government regulations to prevent the spread of COVID-19.	c) Successfully completed planned turnarounds within the budgeted timeline.	

Business aspects:	Measures taken / key impacts	Re	sults at the Group level	Overall impact at the Group level
_		a)	Due to restrictions in certain regions, limited the access was available to those markets which increased pressure on supply chain activities.	No impact till date; but remained cautious
	countries began to open slowly. b) Decline of vessel availability and greater	b)	Alternate trade flows and capability of product diversion by switching between products, customers, countries & region remained intact.	
	restrictions placed around ports for the countries remained in lockdown during Q2-20.	c)	On several occasions, retained bulk liquids as floating storage.	
		d)	Close coordination with customers and logistics suppliers was the key to ensure continued movement of products. This was particularly important during the closure and opening up of countries and markets to understand the prices are and timing of the product movement without delays.	

Business aspects:	Ke	y impacts	Re	sults at the Group level	Overall impact at the Group level
Financial performance	a)	Slowdown in GDP growth/ industrial activity causing decline in product demand leading to a decline in selling prices of our key products, specially petrochemicals. Oil prices remained volatile, with prices significantly declined in May-20 with notable recoveries in later part of Q2-20.	a) b)	Revenue and net profit declined. Product prices across all the segments were impacted, but having a Sales & marketing partner on board with its presence in many countries through a global network, allowed to find alternative customers. The impact of the gradual recovery of the global economy, has not been fully factored in the Group's financial and operational results, as most economies started to show signs of recovery only during the latter part of Q2-20. However, the risk of COVID-19 pandemic still persists and has not been fully eradicated, which may hamper the early signs of recoveries.	Negative impact

Business aspects:	Key	/ impacts	Res	sults at the Group level	Overall impact at the Group level
Liquidity	a)	Decline in interest rates.	a)	Strong liquidity profile with	No impact; but remained cautious
profile & credit risk	b)	Liquidity remained robust.		robust financial position.	remained cautious
risk	c)	c) Customers continue to pay per contractual settlement terms and overdue debtors have not increased. Only limited customer payment extension requests and banks continue to pay promptly on letters of credit.		Operational excellence maintained to ensure product is shipped, invoice and cash collected on time.	
	d)	Reduced credit lines from insurers and bank appetite to confirm letters of credit remains reduced and more costly.			
	e)	Cash flows from the products are continuing essentially as normal.			



Governance Structure

Governance

Board Structure

MPHC Board of Directors consists of seven (7) Directors, all of whom were appointed by the Special Shareholder, which is Qatar Petroleum. QP appoints only qualified and eligible Board Directors who are sufficiently experienced to perform their duties effectively in the best interest of the Company and dedicated to achieving its goals and objectives.

Governance and Compliance

- MPHC is firmly committed to implementing the principles of good governance set out in the Governance Code for Companies Listed on the Main Market issued by Qatar Financial Markets Authority (QFMA), that are consistent with the provisions of the Company's AoA.
- The Board of Directors always ensures that an organizational framework, that is consistent with the legal and institutional framework of the listed companies, is in place at the Company level. This is achieved through a process of reviewing and updating governance implementation whenever required.

Board Committees

The Board of Directors established Board Committees and Special Committees to carry out specific tasks. The Board remains liable for all the powers and authorities so delegated. Currently, Board Committees are Audit Committee and Remuneration Committee.

Authorities

No one person in the Company has unfettered powers of decision. Decision-making process is always done in accordance with the Company's Manual of Authorities and the relevant regulations.



Governance

Remuneration

Board of Directors

The Company has developed a periodically revisited remuneration policy for Board members. The policy has fixed component for Board membership and attending meetings and performance-related variable component. The proposed remuneration of Board members shall be presented to the General Assembly for approval.

Executive Management

 All financial, administrative and head office services are provided by resources from Qatar Petroleum under a service-level agreement

Disclosure and Transparency

The Board ensures that all disclosures are made in accordance with the requirements set by regulatory authorities, and that accurate, complete and non-misleading information is provided to all shareholders in an equitable manner.

Shareholders rights

The Company's Articles of Associations provide for the rights of shareholders, particularly the rights to receive dividends, attend the General Assembly and participate in its deliberations and vote on decisions, tag along rights as well as the right to access information and request it with no harm to the Company's interests.

Company's control system


- The Company adopted an internal control system that consists of policies and operating procedures for risk management, internal and external audit, monitoring Company's compliance with the relevant regulations. Clear lines of self-control, responsibility and accountability throughout the Company are therefore set.
- The internal control framework is overseen by the senior Executive Management, the Audit Committee and the Board of Directors.



Sales and Marketing

Sales and Marketing

- Qatar Chemical and Petrochemical Marketing and Distribution Company Q.J.S.C. ("Muntajat"), a wholly-owned company of the government of the State of Qatar, has the exclusive rights to purchase, market, sell and distribute the State's production of petrochemical regulated products.
- All of the segment's regulated petrochemical products are marketed by Qatar Chemical and Petrochemical Marketing and Distribution Company QJSC.
- Owing to the recent announcement, Qatar Petroleum (QP) is in process of integrating Muntajat into QP with an intent to further strengthen the Qatar downstream capabilities and enhance Qatar's global competitive position globally.
- Muntajat integration with QP will be only related to the operational level, where the
 marketing team will still independently manage the downstream products' sales and
 marketing, hence, this integration will not have any impacts on Industries Qatar.



Telephone: (974) 4013 2080

Fax: (974) 4013 9750 Email: mphc@qp.com.qa

Address: PO Box 3212, Doha, State of Qatar

Please refer to www.mphc.com.qa for the latest information, publications, press releases and presentations about Industries Qatar and the IQ group of companies.

